EECC 2025

How to book my exam slot?







Introduction



You have been registered by your National Society to take the European Exam in Core Cardiology (EECC)

This presentation explains how to book your exam slot

Steps



- 1/ ESC Automatic notification with dedicated link
- 2/ Click on the link
- 3/ Create your ProctorU® account
 OR connect to your ProctorU® account
- 4/ Select a slot in the list of available slots
- 5/ Confirmation of your exam slot





Automatic notification with dedicated link

From mid-March 2025, you will receive a message from the ESC with a dedicated link to book your exam slot.



- → In case you didn't receive it <u>one month</u> before the exam date, please contact your National Society.
- → Please check your **spam folders** if you didn't receive this email.



Click on the link provided in the email.



• If you already have a ProctorU® account, click on 'Sign in and accept with existing user account'

 If you do not have a ProctorU® account, click on 'Sign in and accept with new user account'

Create your ProctorU® account



• Fill in all mandatory fields, and click on "Create Account"

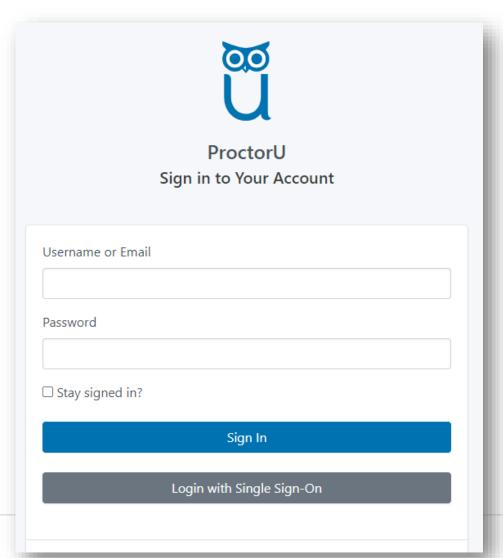


If the **Institution** is not filled in by default, please select **"CYIM"** in the dropdown list



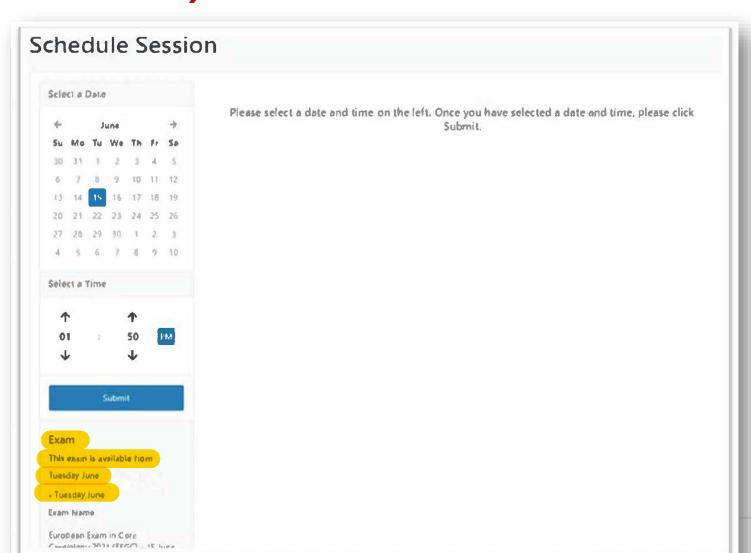
EECC EUROPEAN EXAMINATION IN CORE CARDIOLOGY

Connect to your ProctorU® account



 Indicate your Username / Email and password, and click on "Sign In"

Step 4 *Schedule your exam session*

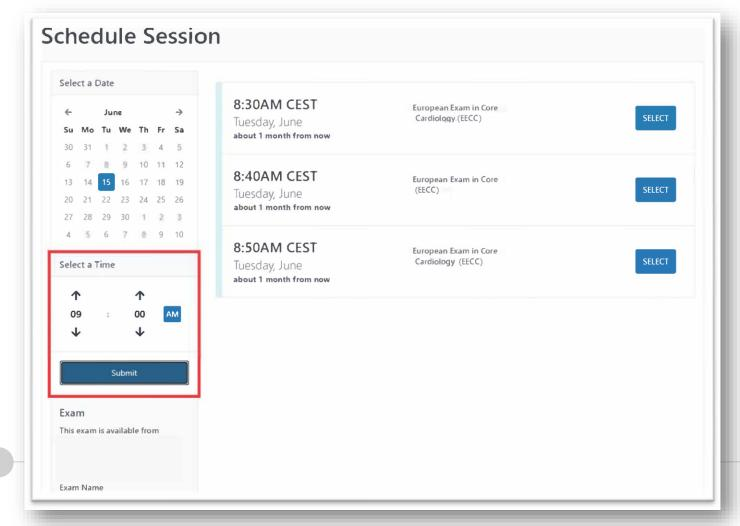




- By default, the date indicated is the exam date – You cannot modify it
- The exam can be started at any time during the indicated time slots
- The times slots are adjusted to your profile time zone

Schedule your exam session

Select the time when you would like to take the exam





- Once you submit a time, all available slots around that time will appear on the right part of your screen.
- If nothing appears, try to select another time slot.
 Contact your National Society in case there are no time slots available.

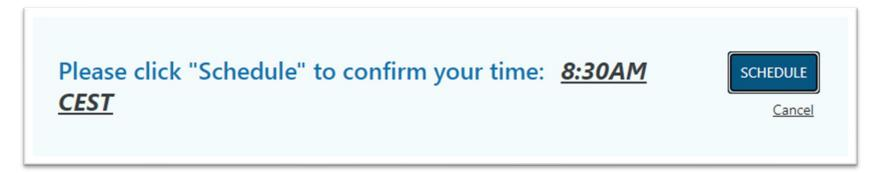
Step 4 *Confirm your time slot*



Click on 'Select' to validate your time slot choice



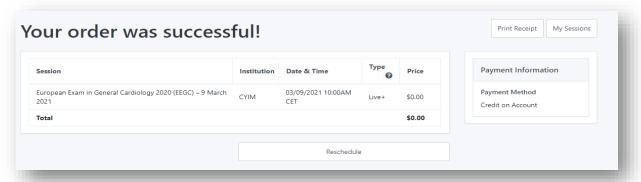
Click on 'Schedule' to confirm your choice



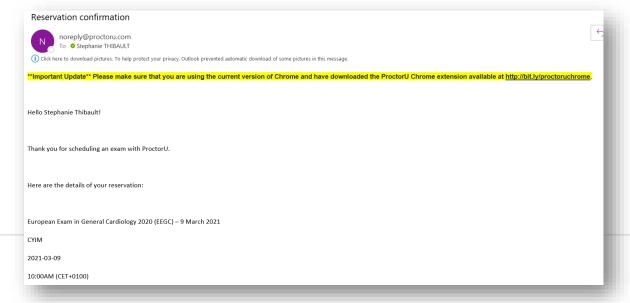




After having scheduled your session, the following screen will appear to confirm successful booking:



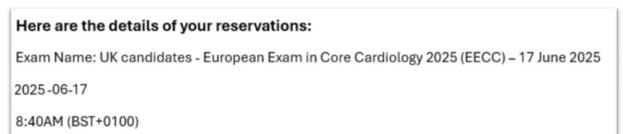
You will also receive a confirmation email from "noreply@proctoru.com"

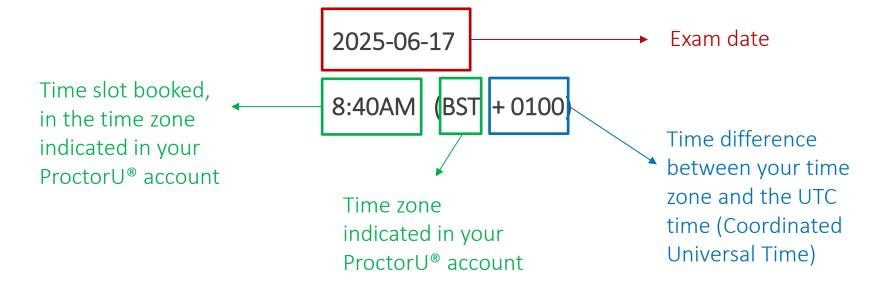


Step 5Confirmation



In the notification, your time slot will be displayed in the following format:







✓ Please note that as we get closer to the date, our supplier will charge a late registration fee (from 72 hours before the exam date)



✓ This fee will increase each day and will not be refunded to you under any circumstances.

✓ In addition, it is not possible to book your exam slot on the day of the exam.